

defining a degree of excellence

Radial Leaded PTC

0ZRF Series

RoHS6 Compliant

0ZRF1007D





Application

Telecommunication and data transmission

Product Features

Telecom Power Cross Protection

Operating (Hold Current) Range

0.08 A ~ 0.18A

Maximum Voltage

60VDC

Temperature Range

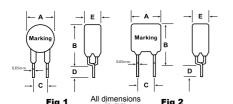
-40°C to 85°C

Agency Approval

TUV (Std. EN60738-1-1, Cert. R50102125) UL Component (Std. UL1434, File E305051) UL Conditions of Acceptability:

- 1. These devices have been investigated for use in safety circuits and are suitable as a limiting device.
- These devices have been calibrated to limit the current to 8 amps within 5 seconds, per ANSI/NFPA 70, "National Electrical Code"

Product Dimensions



Part	Fig	Lead Size	A	В	С	D	E
Number		Ø	Max	Max	Typical	Min	Max
0ZRF0008FF	1	0.65	5.8	9.6	5	4.7	4.6
0ZRF0011FF	1	0.65	6.8	9.9	5	4.7	4.6
0ZRF0012FF	2	0.65	6.5	11.0	5	4.7	4.6
0ZRF0015FF	2	0.65	6.5	11.0	5	4.7	4.6
0ZRF0018FF	2	0.65	10.9	12.6	5	4.7	4.6

Standard Package

P/N	В	ulk	Reel / Tape			
	Pcs/Box	P/N Code	Pcs / Reel	P/N Code		
0ZRF0008FF-0015FF	3000	1E	1500	2B		
0ZRF0018FF	1000	1A	n/a	n/a		

Electrical Characteristics (23°C)

	Part Number (Bulk)	Hold Current C	Trip Current	Max Time to Trip @ 5xIH	Max Time to Trip @ 8 A (See UL Note 2)	Max Current	Rated Voltage	Max Interrupt Voltage	Resistance Tolerance		
									Rmin	Rmax	R1 _{max}
		IH, A	Iτ, Α	Seconds	Seconds	Imax, A	$V_{\text{max}},\ V_{\text{dc}}$	VI _{max} , V _{ac}	Ohms	Ohms	Ohms
A	0ZRF0008FF1E	0.08	0.16	4.1	0.010	3	60	250	14.0	22.00	33
В	OZRF0011FF1E	0.11	0.22	5.5	0.050	3	60	250	5.0	11.00	16
C	0ZRF0012FF1E	0.12	0.24	5.7	0.050	3	60	250	4.0	12.00	16
D	OZRF0015FF1E	0.15	0.29	6.8	0.100	3	60	250	3.0	7.50	12
E	OZRFO018FF1A	0.18	0.65	20.0	0.100	10	60	250	0.8	2.20	4

IH Hold current-maximum current at which the device will not trip in still air at 23°C.

Trip current-minimum current at which the device will always trip in still air at 23°C.

Imax Maximum fault current device can withstand without damage at rated voltage (Vmax).

V_{max} Maximum voltage device can withstand without damage at its rated current.

VImax The highest short duration (15 minutes or less) voltage that device can safely interrupt under specified fault conditions.

Pd Typical power dissipated by device when in tripped state in 23°C still air environment.

Rmin Minimum device resistance at 23°C.
Rmax Maximum device resistance at 23°C.

R1max Maximum device resistance at 23°C, 1 hour after initial device trip.

Physical specifications

Lead material

Tin plated copper, 22 AWG. **Soldering characteristics**

MIL-STD-202, Method 208E.

Insulating coating

Flame retardant epoxy, meets UL-94-V-0 requirements.

PTC Marking

"bel" or "b", IH code and "RF".

Note

0ZRF products are designed to assist equipment to comply with ITU, UL1950 and/or GR1089 specifications

Caution

0ZRF devices are not intended for continuous use of Line Voltage such as 120

VAC ~ 600VAC and above.

Specifications subject to change without notic

defining a degree of excellence

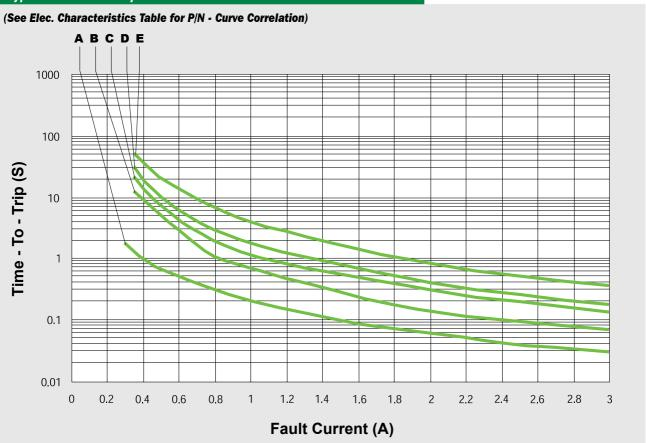
Radial Leaded PTC 0ZRF Series

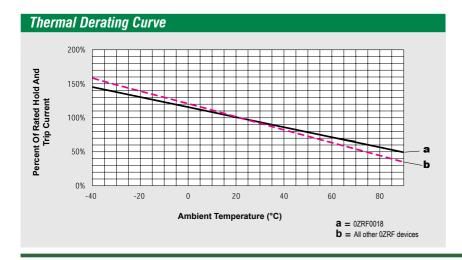
RoHS6 Compliant



0ZRF1007C

Typical Time - To - Trip at 23°C





Cautionary Notes

- 1. Operation beyond the specified maximum ratings or improper use may result in damage and possible electrical arcing and/or flame.
- 2. These Polymer PTC (PPTC) devices are intended for protection against occasional overcurrent/ overtemperature fault conditions and may not be suitable for use in applications where repeated and/ or prolonged fault conditions are anticipated.
- 3. Avoid contact of PTC device with chemical solvent. Prolonged contact may adversely impact the PTC
- 4. These PTC devices may not be suitable for use in circuits with a large inductance, as the PTC trip can generate circuit voltage spikes above the PTC rated voltage.

Specifications subject to change without notice

Corporate Office Bel Fuse Inc.

206 Van Vorst Street, Jersey City, NJ 07302 Tel: 201-432-0463

Fax: 201-432-9542 E-Mail: belfuse@belfuse.com Website: www.belfuse.com

Far East Office Bel Fuse Ltd.

8F/8 Luk Hop Street San Po Kong Kowloon, Hong Kong Tel: 852-2328-5515 Fax: 852-2352-3706

European Office Bel Stewart GmbH

Industriestrasse 20 61381 Friedrichdorf Germany

Tel: 49.6172.9552.0 Fax: 49.6172.9552.40