

# BCR12PM-12LA

# Triac

Medium Power Use

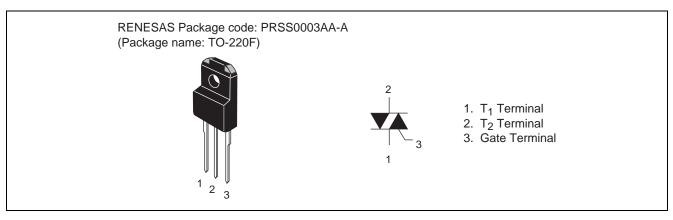
# Features

- I<sub>T (RMS)</sub> : 12 A
- V<sub>DRM</sub> : 600 V
- $I_{FGTI}$ ,  $I_{RGTI}$ ,  $I_{RGT III}$ : 30 mA (20 mA)<sup>Note5</sup>
- Viso : 2000 V

# Outline

R07DS0107EJ0300 (Previous: REJ03G0305-0200) Rev.3.00 Sep 13, 2010

- Insulated Type
- Planar Passivation Type
- UL Recognized : Yellow Card No. E223904



# Applications

Switching mode power supply, light dimmer, electronic flasher unit, hair drier, control of household equipment such as TV sets, stereo systems, refrigerator, washing machine, infrared kotatsu, carpet, solenoid driver, small motor control, solid state relay, copying machine, electric tool, electric heater control, and other general controlling devices

# **Maximum Ratings**

Parameter	Symbol	Voltage class	Unit	
Falameter	Symbol	12		
Repetitive peak off-state voltage <sup>Note1</sup>	V <sub>DRM</sub>	600	V	
Non-repetitive peak off-state voltage <sup>Note1</sup>	V <sub>DSM</sub>	720	V	



### BCR12PM-12LA

Parameter	Symbol	Ratings	Unit	Conditions	
RMS on-state current	I <sub>T (RMS)</sub>	12	A	Commercial frequency, sine full wave $360^{\circ}$ conduction, Tc = $74^{\circ}$ C	
Surge on-state current	I <sub>TSM</sub>	120	A	60Hz sinewave 1 full cycle, peak value, non-repetitive	
I <sup>2</sup> t for fusing	l <sup>2</sup> t	60	A <sup>2</sup> s	Value corresponding to 1 cycle of half wave 60Hz, surge on-state current	
Peak gate power dissipation	P <sub>GM</sub>	5	W		
Average gate power dissipation	P <sub>G (AV)</sub>	0.5	W		
Peak gate voltage	V <sub>GM</sub>	10	V		
Peak gate current	I <sub>GM</sub>	2	А		
Junction temperature	Tj	- 40 to +125	°C		
Storage temperature	Tstg	- 40 to +125	°C		
Mass	—	2.0	g	Typical value	
Isolation voltage	Viso	2000	V	Ta = 25°C, AC 1 minute, T <sub>1</sub> ·T <sub>2</sub> ·G terminal to case	

Notes: 1. Gate open.

## **Electrical Characteristics**

Parameter		Symbol	Min.	Тур.	Max.	Unit	Test conditions
Repetitive peak off-state cur	rent	I <sub>DRM</sub>		—	2.0	mA	Tj = 125°C, V <sub>DRM</sub> applied
On-state voltage		V <sub>TM</sub>	_	—	1.6	V	$Tc = 25^{\circ}C$ , $I_{TM} = 20$ A, Instantaneous measurement
Gate trigger voltage <sup>Note2</sup>	Ι	$V_{FGTI}$	_	—	1.5	V	$Tj = 25^{\circ}C, V_D = 6 V, R_L = 6 \Omega,$
	II	$V_{RGTI}$		—	1.5	V	R <sub>G</sub> = 330 Ω
	III	V <sub>RGTIII</sub>		—	1.5	V	
Gate trigger current <sup>Note2</sup>	Ι	I <sub>FGTI</sub>	_	—	30 <sup>Note5</sup>	mA	$Tj = 25^{\circ}C, V_D = 6 V, R_L = 6 \Omega,$
	II	I <sub>RGTI</sub>		—	30 <sup>Note5</sup>	mA	R <sub>G</sub> = 330 Ω
	III	I <sub>RGTIII</sub>		_	30 <sup>Note5</sup>	mA	
Gate non-trigger voltage		$V_{GD}$	0.2	—	—	V	$Tj = 125^{\circ}C, V_D = 1/2 V_{DRM}$
Thermal resistance		R <sub>th (j-c)</sub>	_	—	3.5	°C/W	Junction to case <sup>Note3</sup>
Critical-rate of rise of off-stat commutating voltage <sup>Note4</sup>	е	(dv/dt)c	10	—	—	V/µs	Tj = 125°C

Notes: 2. Measurement using the gate trigger characteristics measurement circuit.

3. The contact thermal resistance  $R_{th\,(c\text{-}f)}$  in case of greasing is 0.5°C/W.

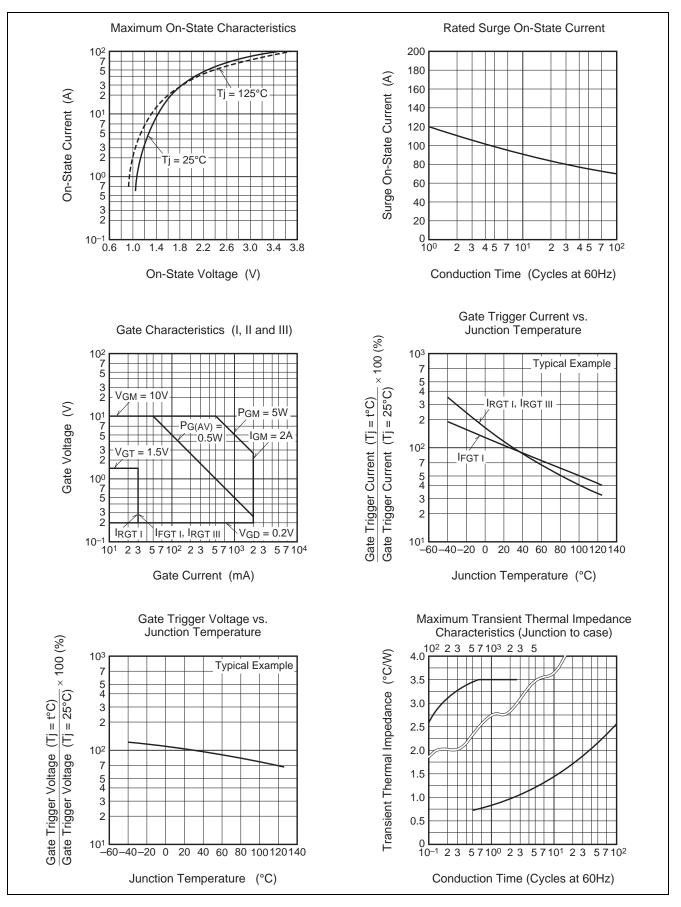
4. Test conditions of the critical-rate of rise of off-state commutating voltage is shown in the table below.

5. High sensitivity (I\_{GT}  $\leq 20$  mA) is also available. (I\_{GT} item: 1)

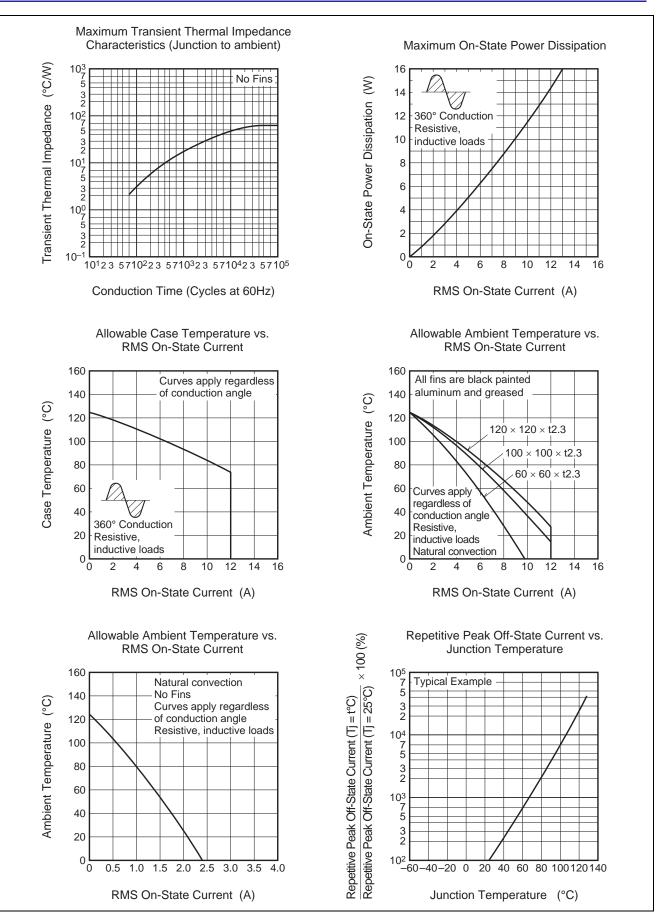
Test conditions	Commutating voltage and current waveforms (inductive load)
1. Junction temperature Tj = 125°C	Supply Voltage → Time
2. Rate of decay of on-state commutating current (di/dt)c = - 6.0 A/ms	Main Current → Time
3. Peak off-state voltage V <sub>D</sub> = 400 V	Main Voltage → Time (dv/dt)c V <sub>D</sub>



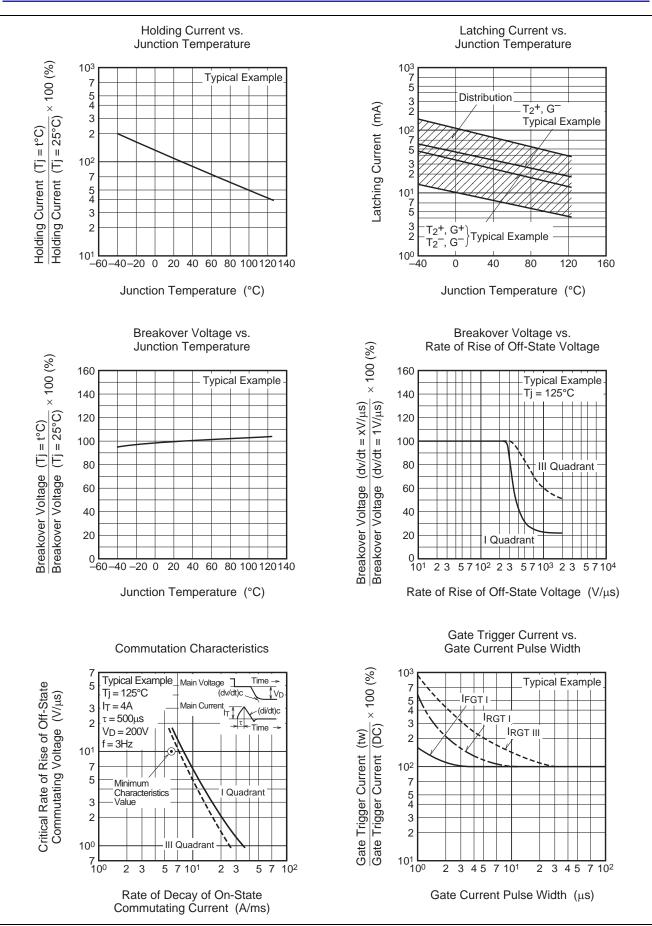
## **Performance Curves**



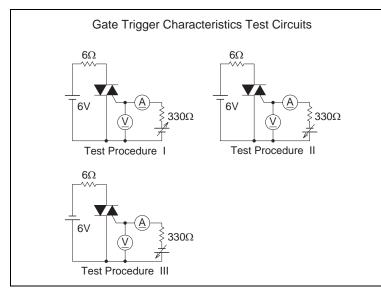






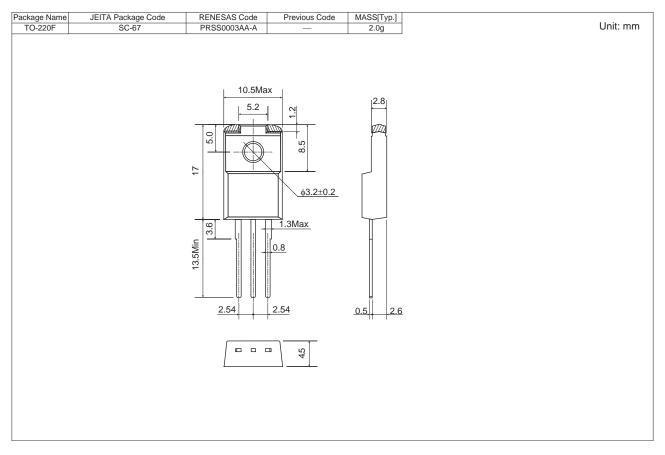








# **Package Dimensions**



## **Order Code**

Lead form	Standard packing	Quantity	Standard order code	Standard order code example
Straight type	Vinyl sack	100	Type name	BCR12PM-12LA
Lead form	Plastic Magazine (Tube)	50	Type name – Lead forming code	BCR12PM-12LA-A8

Note : Please confirm the specification about the shipping in detail.



#### Notice

- All information included in this document is current as of the date this document is issued. Such information, however, is subject to change without any prior notice. Before purchasing or using any Renesas Electronics products listed herein, please confirm the latest product information with a Renesas Electronics sales office. Also, please pay regular and careful attention to additional and different information to be disclosed by Renesas Electronics such as that disclosed through our website.
- Renesas Electronics does not assume any liability for infringement of patents, copyrights, or other intellectual property rights of third parties by or arising from the use of Renesas Electronics products or technical information described in this document. No license, express, implied or otherwise, is granted hereby under any patents, copyrights or other intellectual property rights of Renesas Electronics or others.
- 3. You should not alter, modify, copy, or otherwise misappropriate any Renesas Electronics product, whether in whole or in part.
- 4. Descriptions of circuits, software and other related information in this document are provided only to illustrate the operation of semiconductor products and application examples. You are fully responsible for the incorporation of these circuits, software, and information in the design of your equipment. Renesas Electronics assumes no responsibility for any losses incurred by you or third parties arising from the use of these circuits, software, or information.
- 5. When exporting the products or technology described in this document, you should comply with the applicable export control laws and regulations and follow the procedures required by such laws and regulations. You should not use Renesas Electronics products or the technology described in this document for any purpose relating to military applications or use by the military, including but not limited to the development of weapons of mass destruction. Renesas Electronics products and technology may not be used for or incorporated into any products or systems whose manufacture, use, or sale is prohibited under any applicable domestic or foreign laws or regulations.
- 6. Renesas Electronics has used reasonable care in preparing the information included in this document, but Renesas Electronics does not warrant that such information is error free. Renesas Electronics assumes no liability whatsoever for any damages incurred by you resulting from errors in or omissions from the information included herein.
- 7. Renesas Electronics products are classified according to the following three quality grades: "Standard", "High Quality", and "Specific". The recommended applications for each Renesas Electronics product depends on the product's quality grade, as indicated below. You must check the quality grade of Renesas Electronics product before using it in a particular application. You may not use any Renesas Electronics product for any application categorized as "Specific" without the prior written consent of Renesas Electronics. Further, you may not use any Renesas Electronics product deviate the one of the in any way liable for any damages or losses incurred by you or third parties arising from the use of any Renesas Electronics product for an application categorized as "Specific" or which the product is not intended where you have failed to obtain the prior written consent of Renesas Electronics is not intended where you have failed to obtain the prior written consent of Renesas Electronics. The recommender application to rease of the product for any application categorized as "Specific" or the which the product is not intended where you have failed to obtain the prior written consent of Renesas Electronics. The quality grade of each Renesas Electronics product is "Standard" unless otherwise expressly specified in a Renesas Electronics data sheets or data books, etc.
- "Standard": Computers; office equipment; communications equipment; test and measurement equipment; audio and visual equipment; home electronic appliances; machine tools personal electronic equipment; and industrial robots.
- "High Quality": Transportation equipment (automobiles, trains, ships, etc.); traffic control systems; anti-disaster systems; anti-crime systems; safety equipment; and medical equipment not specifically designed for life support.
- "Specific": Aircraft; aerospace equipment; submersible repeaters; nuclear reactor control systems; medical equipment or systems for life support (e.g. artificial life support devices or systems), surgical implantations. or healthcare intervention (e.g. excision, etc.), and any other apolications or purposes that pose a direct threat to human life.
- 8. You should use the Renesas Electronics products described in this document within the range specified by Renesas Electronics, especially with respect to the maximum rating, operating supply voltage range, movement power voltage range, heat radiation characteristics, installation and other product characteristics. Renesas Electronics shall have no liability for malfunctions or damages arising out of the use of Renesas Electronics products beyond such specified ranges.
- 9. Although Renesas Electronics endeavors to improve the quality and reliability of its products, semiconductor products have specific characteristics such as the occurrence of failure at a certain rate and malfunctions under certain use conditions. Further, Renesas Electronics products are not subject to radiation resistance design. Please be sure to implement safety measures to guard them against the possibility of physical injury, and injury or damage caused by fire in the event of the failure of a Renesas Electronics product, such as safety design for hardware and software including but not limited to redundancy, fire control and malfunction prevention, appropriate treatment for aging degradation or any other appropriate measures. Because the evaluation of microcomputer software alone is very difficult, please evaluate the safety of the final products or system manufactured by you.
- 10. Please contact a Renesas Electronics sales office for details as to environmental matters such as the environmental compatibility of each Renesas Electronics product. Please use Renesas Electronics products in compliance with all applicable laws and regulations that regulate the inclusion or use of controlled substances, including without limitation, the EU RoHS Directive. Renesas Electronics assumes no liability for damages or losses occurring as a result of your noncompliance with applicable laws and regulations.
- 11. This document may not be reproduced or duplicated, in any form, in whole or in part, without prior written consent of Renesas Electronics.
- 12. Please contact a Renesas Electronics sales office if you have any questions regarding the information contained in this document or Renesas Electronics products, or if you have any other inquiries.
- (Note 1) "Renesas Electronics" as used in this document means Renesas Electronics Corporation and also includes its majority-owned subsidiaries.
- (Note 2) "Renesas Electronics product(s)" means any product developed or manufactured by or for Renesas Electronics.

Refer to "http://www.renesas.com/" for the latest and detailed information



#### SALES OFFICES

#### **Renesas Electronics Corporation**

http://www.renesas.com

Renesas Electronics America Inc. 2880 Scott Boulevard Santa Clara, CA 95050-2554, U.S.A. Tel: +1-408-588-6000, Fax: +1-408-588-6130 Renesas Electronics Canada Limited 1101 Nicholson Road, Newmarket, Ontario L3Y 9C3, Canada Tel: +1-905-898-5441, Fax: +1-905-898-3220 Renesas Electronics Europe Limited Dukes Meadow, Millboard Road, Bourne End, Buckinghamshire, SL8 5FH, U.K Tel: +44-1525-585-100, Fax: +44-1522-585-900 Renesas Electronics Europe GmbH Arcadiastrasse 10, 40472 Düsseldorf, Germany Tel: +49-211-65030, Fax: +44-1520-585-900 Renesas Electronics Corpog GmbH Arcadiastrasse 10, 40472 Düsseldorf, Germany Tel: +49-211-65030, Fax: +44-1520-585-900 Renesas Electronics Corpog GmbH Arcadiastrasse 10, 40472 Düsseldorf, Germany Tel: +49-211-65030, Fax: +44-1520-585-900 Renesas Electronics (Shanghai) Co., Ltd. 7th Floor, Quantum Plaza, No.27 ZhiChunLu Haidian District, Beijing 100083, P.R.China Tel: +86-10-2825-1155, Fra: +86-21-6887-7858 Renesas Electronics (Shanghai) Co., Ltd. 10nt 204, 205, AZIA Center, No.1233 Lujiazui Ring Rd., Pudong District, Shanghai 200120, China Tel: +86-24577-1818, Fax: +86-21-6887-7858 Renesas Electronics Hong Kong Limited Unit 1801-1613, 16/F., Tower 2, Grand Century Place, 193 Prince Edward Road West, Mongkok, Kowloon, Hong Kong Tel: +86-24587-9800, Fax: +886 2-9602/90444. 7F, No. 363 Fu Shing North Road Taipei, Taiwan Tel: +86-2457-9800, Fax: +868 2-9175-9670 Renesas Electronics Mangapore Pte. Ltd. 1 harbourFront Avenue, #06-10, keppel Bay Tower, Singapore 098632 Tel: +65-6273-0900, Fax: +086 2-9175-9570 Renesas Electronics Mangapore Pte. Ltd. 1 harbourFront Avenue, #06-10, keppel Bay Tower, Singapore 098632 Tel: +65-6273-0900, Fax: +086-7955-9510 Renesas Electronics Mangayai Sdn.Bhd. Unit 906, Block B, Menara Amcorp, Amcorp Trade Centre, No. 18, Jln Persiaran Barat, 46050 Petaling Jaya, Selangor Darul Ehsan, Malaysia Tel: +00-3-7955-9330, Fax: +00-3-7955-9510 Renesas Electronics Korea Co., Ltd. 11F, Samik Lavied Of Tbilde, Tou-2 Yeoksam-Dong, Kan