

Features/Benefits

- Power switching up to 16 AMPS
- Sub-panel and Front-panel mounting
- PC and quick connect terminals
- Multi-position and multi-pole function
- Available in UL94V-0 grade materials
- RoHS compliant

Typical Applications

- Computers
- Power supplies
- **Appliances**
- Fitness equipment
- Off-road vehicles



Specifications

CONTACT RATING: 16 AMPS @ 125, 250 V AC; 1/4 HP @ 125 V AC; 1/2 HP @ 250 V AC; 6 AMPS @ 48 V DC (UL/CSA); 16 (2) AMPS @ 250 V AC, T100 (VDE). DF52 & DF62: 6 AMPS @ 48 V DC (VDE).

ELECTRICAL LIFE: 10,000 make-and-break cycles at full load.

INSULATION RESISTANCE: $10^9 \Omega$ min.

DIELECTRIC STRENGTH: 1,000 Vrms min. @ sea level.

OPERATING TEMPERATURE: -20°C to +85°C

Materials

HOUSING & ACTUATOR: 6/6 nylon (UL 94V-2), black, finish: matte.

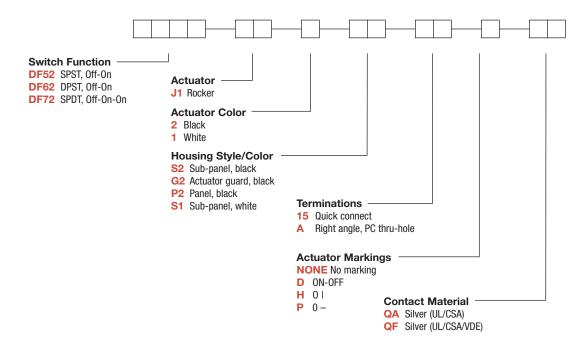
CONTACTS: Fine silver, silver plated. TERMINALS: Copper, silver plated.

CONTACT SPRING: Music wire or stainless steel.

NOTE: Specifications and materials listed above are for standard switches. For information on specific and custom switches, consult Customer Service Center.

Build-A-Switch

To order, simply select desired option from each category and place in the appropriate box. Available options are shown and described on pages G-79 thru G-81. For additional options not shown in catalog, consult Customer Service Center.









DF Series Power Rocker Switches

SWITCH FUNCTION

	SWITCH FUNCTION		CONNECTED TERMINALS			
		POS. 1	POS. 2	POS. 1	POS. 2	
NO. POLES	MODEL NO.	4		4		SCHEMATIC
SP	DF52	OFF	ON	OPEN	1-1A	SPST 1A
DP	DF62	OFF	ON	OPEN	1-1A, 2-2A	DPST 1A 2A

						DPS	1A	2A
		POS. 1	POS. 2	POS. 3	POS. 1	POS. 2	POS. 3	
NO. POLES	MODEL NO.	4	4		4	4		SCHEMATIC
								POS. 1 POS. 2 POS. 3
SP	DF72	OFF	ON	ON	OPEN	1 / 2-2A	1 / 2-1A 1 / 2-2A	1a 2a
DPST				475 12,07)			515	
		.275— (6,99)		079 2,00)		.218	.515	3)
		4		2,000	.032 × .250 (0,81) (6,35)	. TVD		
		. 934		4 →	480	A	1.176	
		.934 (23,72)			.480 (12,19)	.480 (12,19)	(29,8	
		<u> </u>	74			1	2	
		(1)	.504	_		.032— (0,81)	736	

All models $_{\circ}$ \P \bullet with all options. Some models available with $ext{ } ext{ } ext{$

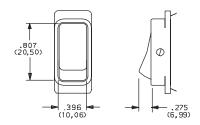
Actuator shown in Pos. 1

ACTUATOR

G-79

ROCKER

Part number shown: DF62J12S215QA



OPTION CODE	ACTUATOR COLOR		
2	BLACK		
1	WHITE		

NOTE: Actuator finish: matte. Other colors available, consult Customer Service Center.

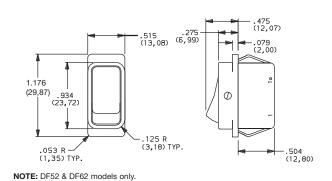


Dimensions are shown: Inches (mm) Specifications and dimensions subject to change

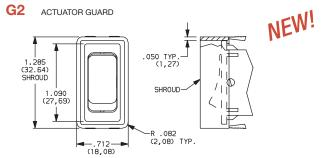


HOUSING STYLE/COLOR

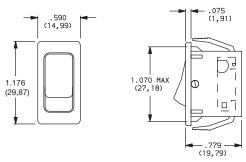
S SUB-PANEL



NOTE: Not available with 'A' termination. Available in black only.



P PANEL



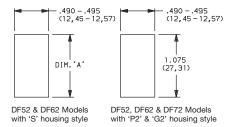
NOTE: Housing finish: matte. Other colors available, consult Customer Service Center.

OPTION CODE COLOR 2 (STD.) BLACK 1 WHITE

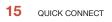
NOTE: Not available with 'A' termination. Available in black only.

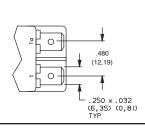
PANEL MOUNTING

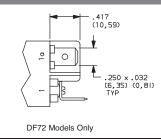
PANEL THICKNESS	DIM 'A'
.029048	1.021
(0,74) (1,22)	(25,93)
.048078	1.029
(1,22) (1,98)	(26,14)
.078117	1.045
(1,98) (2,97)	(26,54)
.075140	1.075
(1,91) (3,56)	(27,31)



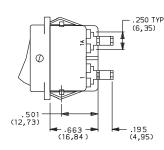
TERMINATIONS







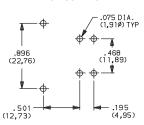
A RIGHT ANGLE, PC THRU-HOLE



Actuator shown in Pos. 1

.136 (1,27) (0,81) TYP. 1.027 (26,09) .468 (11,89) .136 (22,76) .170 .236 (5,99) .170 .236

PC MOUNTING



NOTE: DF52 and DF62 Models Only



Dimensions are shown: Inches (mm) Specifications and dimensions subject to change



Rocker



¹D, H, & P' marking options: marking color white, standard for all actuator colors except white.

Marking color black, standard for white actuators. Consult Customer Service Center for other available marking colors.

CONTACT MATERIAL

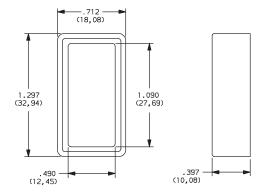
OPTION CODE	CONTACT AND TERMINAL MATERIAL	RATINGS		
QA			16 AMPS @ 125, 250 V AC; 1/4 HP @ 125 V AC; 1/2 HP @ 250 V AC; 6 AMPS @ 48 V DC (UL/CSA).	
QF	SILVER 1,2	POWER	16 AMPS @ 125, 250 V AC; 1/4 HP @ 125 V AC; 1/2 HP @ 250 V AC (UL/CSA). 16(2) AMPS @ 250 V AC, T100 (VDE); DF52 & DF62: 6 AMPS @ 48 V DC (VDE).	

^{*} Note: See Technical Data section of this catalog for RoHS compliant and compatible definitions and specifications.

All models with all options, models with 'QF' contact material also

AVAILABLE HARDWARE

Actuator Guard



PART NO. 285B02000

Material: Nylon 6/6

Third Angle Projection

Dimensions are shown: Inches (mm) Specifications and dimensions subject to change

G

¹ CONTACTS: Fine silver, silver plated.

² TERMINALS: Copper, silver plated.